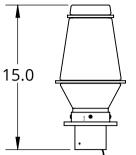
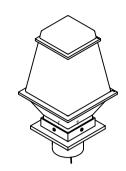
OUTDOOR | LANDMARK POST MOUNT

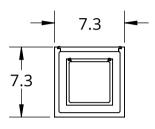
PRODUCT #:OMB0077-02 L2

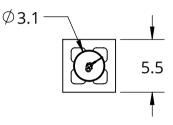
All dimensions are shown in inches unless otherwise stated.











Mounting Method: Mounts Directly to Post

PRODUCT SPECIFICATION

Construction: Aluminum Body With Blown Glass Finish Options: AG SB TB Glass Types: Hr Suspension Method:Post Mount Weight(lbs.): 5 UL Rating:Wet Top Diffuser: Closed Glass Bottom Diffuser:Closed Light Source:LED **Electrical Qty:1** Wattage (Watts):4.5 Voltage (Volts):120 Source Lumens:400 Dimming:ELV to 1% CCT: 3000K Driver Quantity & Location:1, in Post CRI: 93+ Power Factor: >0.9



INFO@ARTISANCRAFTED.com T: 360.321.2131 | F: 360.321.2585 | PO BOX 1030 |LANGLEY, WA 98260

PRODUCT DESCRIPTION

A versatile vintage look that suits a wide range of transitional architectures, the Landmark Post Mount features a large artisan blown glass shade with a clear chilled texture. It is offered with both incandescent and AC LED lamping.

Choose from three AAMA 2604-rated finishes that provide long-lasting UV and corrosion resistance in coastal and other harsh climates. All Landmark lighting includes a lifetime warranty to the original purchaser.